DEC INTERNATIONAL TECHNICAL SPECIFICATIONS







GREENDEC® 50 Sanitized® Type Connectdec

ACOUSTICALLY AND THERMAL INSULATED DUCTING

Features Inner duct:

This high Tech-inner core material is protected with the antimicrobial **Sanitized**[®] hygiene function to reduce microbial growth and unpleasant odors on the surface.

ANTI-MICROBE PROTECTION

Image Non-Sanitized® cloth:

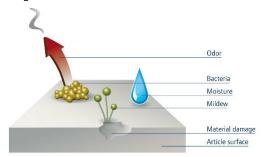
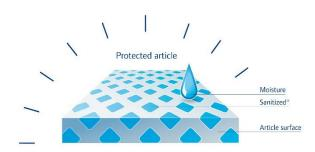


Image Sanitized® protection of Innerduct of Polypropylene cloth:



GREENDEC® Sanitized® consists of a **Polypropylene fabric cloth inner duct**, protected with the antimicrobial Sanitized® hygienic function to reduce bacteria growth, it reduces odor-causing bacteria, protecting the material permanently for peace of mind and more freshness.

Properties GREENDEC® self-stretching Inner duct:

- Sanitized® Polypropylene fabric cloth inner duct code: ZNW 70 FRABG-01
- The integrated antimicrobial Sanitized® hygiene function helps to keep everyday items, surfaces, and appliances clean and offers 24/7 protection against bacteria and odors. BPR PT9 compliant for more information see: www.sanitized.com
- Properties are not subject to aging and or temperature influences
- Vapor pressure Hydrophobic
- Odorless
- Tested and approved according to ISO 184 table 2 in method A of growth intensity 0 and in method C of growth intensity 0. (Test certificates: W-354476e-22-Ho und W-354477e-22-Ho dated 06.01.22)

This means that the inner material with code ZNW 70 FRABG-01: forms no nutrient basis for the development of microorganisms. The tested material therefore meets the requirements with respect to microbial metabolization based on VDI 6022, sheet 1 (01/2018) "Hygiene requirements and room technology systems and devices". Further material requirements according to VDI 6022, Sheet 1 must be checked separately.

Optional DEC®TECH-Barrier:

- Acoustical performances with DEC®TECH-Barrier
- M0 classified
- Avoid leakage
- Avoid pressure drop
- Avoid cold bridge
- Avoid odor
- Avoid emission of insulation particles into the airstream

APPLICATION

- Cleanrooms
- Hospitals
- Heat recovery units
- Air-conditioning systems
- Air supply systems
- Preventing condensation in air ventilation systems
- ALL HVAC systems



LIABILITY:

The information contained in this brochure was current on the publication date. DEC INTERNATIONAL reserves the right to make changes in detail at any time without prior notice. In order to avoid misunderstandings, any interested party is advised to contact DEC INTERNATIONAL checking for any changes in materials and/or information after this brochure was published.

PLEASE NOTICE:

The consultant is responsible for the actual installation and mounting of the product. The mentioned values with respect to temperatures are not appropriate to be used to determine the physical properties. These properties are also dependent on humidity and the temperature of the air inside and outside of the H.V.A.C. system.

TRADEMARKS:

The DEC logo and DEC International are trademarks, or registered trademarks of Dutch Environment Corporation BV in the Netherlands and/or other countries.

RESTRICTIONS:

DEC INTERNATIONAL TECHNICAL SPECIFICATIONS







GREENDEC® 50 Sanitized® Type Connectdec

ACOUSTICALLY AND THERMAL INSULATED DUCTING

SPECIFICATIONS

Article code: CO(1,2,3)5SBGAB{Ø}/L

Temperature range:

-30 °C to 90 °C Inside: -30 °C to 140 °C Outside: Operating pressure: up to +2000 Pa Operating air velocity: max. 30 m/s Min. bending radius: $0.54 \times Ø + 25mm$ Diameter range: 80 - 315 mm 1 and 3 meters Standard length: Appearance: Aluminum

CONSTRUCTION

Inner duct High-Tech

non-woven polypropylene fabric cloth with **Sanitized**®

treatment

DEC®TECH

Vapor barrier: Optional
Glass wool blanket: 50mm,16kg/m³
R-value glass wool: 1.3m² K/W
(ASTM C177-76)

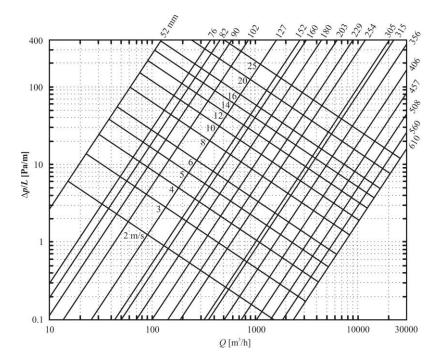
Outer jacket: Aluminum/polyester

outerjacket

Classification: According

ISO 184 Method A: 0 ISO 184 Method C: 0 EU (EN 13501-1: B-s1d0

PRESSURE LOSS (STRAIGHT DUCT)



Regulation or protocol

French VOC Regulation



Version of regulation or protocol

Regulation of March and May 2011

Regulation of March and May 2011 (DEVL1101903D and DEVL1104875A)

A Sanitized sound attenuator with thermically and acoustically properties.

Optional: the insulation wool and the inner core to be separated by a DEC®TECH-Barrier surrounding the inner core. The **DEC®TECH**-Barrier has inorganic aluminum layers at both sides to prevent grow of microbes as well to prevent that the airstream can affect the Thermal conductivity of the insulation wool.

Note: The $\textbf{DEC}^{\text{@}}\textbf{TECH}\text{-Barrier}$ gives different acoustical properties:



The **Greendec®- type Connectdec®** fulfills all the requirements and are classified as specified within EN 13180: Ventilation for buildings – Ductwork - Dimensions and mechanical requirements for flexible ducts.

LIABILITY

The information contained in this brochure was current on the publication date. DEC INTERNATIONAL reserves the right to make changes in detail at any time without prior notice. In order to avoid misunderstandings, any interested party is advised to contact DEC INTERNATIONAL checking for any changes in materials and/or information after this brochure was published.

PLEASE NOTICE:

The consultant is responsible for the actual installation and mounting of the product. The mentioned values with respect to temperatures are not appropriate to be used to determine the physical properties. These properties are also dependent on humidity and the temperature of the air inside and outside of the H.V.A.C. system.

TRADEMARKS:

The DEC logo and DEC International are trademarks of registered trademarks of Dutch Environment Corporation BV in the Netherlands and/or other countries.

RESTRICTIONS:

DEC INTERNATIONAL TECHNICAL SPECIFICATIONS







GREENDEC® 50 Sanitized® Type Connectdec

ACOUSTICALLY AND THERMAL INSULATED DUCTING

Acoustical performances without DEC®TECH-Barrier and with standard aluminum outer jacket:

SOUND **ATTENUATION**

According: ISO 7235 $\pm 2 dB$

GREEND	GREENDEC 50 Sanitized (glass wool blanket 50 mm) Test report No.LAV 7625/23									
ø	L	SOUND ATTENUATION Di (dB)								
(mm)	(mm)	63	125	250	500	1000	2000	4000	8000	
,)	(111111)	Hz	Hz	Hz	Hz	Hz	Hz	Hz	Hz	
82	500	10.3	6.7	12.9	23.3	32.5	41.4	39.1	20.8	
102	500	1.8	10.6	18.9	24.4	27.3	35.4	36.5	15.0	
127	500	2.2	7.9	14.2	21.5	25.1	32.7	27.6	12.3	
160	500	5.4	10.8	19.9	38.4	41.1	48.2	39.7	21.4	
203	500	4.1	12.3	22.3	30.3	37.1	45.7	42.2	20.8	
254	500	13.3	17.1	28.4	28.9	30.5	42.3	38.6	17.0	
315	500	7.3	15.7	30.0	38.9	39.8	45.7	39.4	21.4	
82	750	4.9	15.8	26.5	35.9	38.9	47.8	42.9	23.2	
102	750	9.5	14.8	22.8	35.9	39.1	48.2	42.1	21.5	
127	750	11.8	24.0	38.8	43.6	39.7	47.6	39.7	21.5	
160	750	8.1	18.9	40.4	46.4	40.7	50.1	43.0	24.1	
203	750	13.7	18.7	35.4	47.5	43.2	49.5	43.4	26.1	
254	750	0.1	8.4	19.0	17.0	19.6	24.4	16.7	13.4	
315	750	4.0	9.3	15.0	13.4	15.9	18.2	11.5	3.0	
82	1000	4.5	8.4	11.5	11.4	14.1	11.7	4.4	3.0	
102	1000	1.8	7.0	8.7	9.8	11.5	6.4	3.7	3.4	
127	1000	0.4	9.8	21.8	22.4	25.3	32.6	22.4	15.1	
160	1000	3.5	14.7	20.8	20.0	22.3	25.9	16.0	6.9	
203	1000	3.6	12.0	14.8	16.9	21.5	17.9	8.4	6.6	
254	1000	1.5	7.6	10.9	14.0	17.9	10.6	4.2	1.5	
315	1000	1.5	16.6	24.8	29.1	32.1	42.5	31.9	19.4	
82	1500	4.1	12.8	18.5	27.3	30.0	34.0	22.7	11.3	
102	1500	5.8	13.6	19.6	21.5	28.6	22.2	10.8	7.8	
127	1500	2.5	9.1	16.1	20.3	22.9	15.5	7.7	5.0	
160	1500	3.8	16.4	32.0	41.4	38.7	45.3	40.7	22.5	
203	1500	7.0	17.9	34.0	34.4	34.7	41.2	31.5	13.6	
254	1500	8.2	19.4	28.8	29.6	34.6	28.9	16.1	13.6	
315	1500	2.1	11.4	23.1	26.9	30.9	19.3	9.4	11.0	

Properties insulation







Reach/RoHs Compliant



The information contained in this brochure was current on the The information contained in this brochure was current on the publication date. DEC INTERNATIONAL reserves the right to make changes in detail at any time without prior notice. In order to avoid misunderstandings, any interested party is advised to contact DEC INTERNATIONAL checking for any changes in materials and/or information after this brochure was published.

PLEASE NOTICE:

The consultant is responsible for the actual installation and Ine consultant is responsible for the actual installation and mounting of the product. The mentioned values with respect to temperatures are not appropriate to be used to determine the physical properties. These properties are also dependent on humidity and the temperature of the air inside and outside of the H.V.A.C. system.

TRADEMARKS:

The DEC logo and DEC International are trademarks, or registered trademarks of Dutch Environment Corporation BV in the Netherlands and/or other countries

RESTRICTIONS:

DEC INTERNATIONAL TECHNICAL SPECIFICATIONS







GREENDEC® 50 Sanitized® Type Connectdec

ACOUSTICALLY AND THERMAL INSULATED DUCTING

Acoustical performances without DEC®TECH-Barrier and with standard aluminum outer jacket:

WALL **REDUCTION** According: ISO 7235 ± 2 dB

Ø (mm)	L (mm)	nitized (glass wool blanket 50 mm) Test report No.LAV 7625/23 WALL REDUCTION Dt (dB)								
		63 Hz	125 Hz	250 Hz	500 Hz	1000 Hz	2000 Hz	4000 Hz	8000 Hz	
82	500	39.4	33.7	29.3	22.7	19.4	18.6	21.3	18.3	
102	500	29.4	25.2	16.9	13.6	11.4	13.5	16.0	16.3	
127	500	32.4	24.3	20.8	14.8	14.4	14.9	17.5	18.0	
160	500	38.1	31.4	26.9	19.7	17.3	16.0	18.8	17.7	
203	500	31.1	25.3	18.6	14.1	11.4	13.6	15.9	15.9	
254	500	28.1	23.7	17.6	10.5	11.2	12.6	15.5	17.7	
315	500	33.2	26.9	20.5	14.7	11.3	11.5	15.2	17.0	
82	750	31.4	25.9	17.0	12.2	8.9	12.3	15.0	17.0	
102	750	31.3	24.4	18.9	11.3	10.8	12.8	16.3	18.2	
127	750	37.5	27.6	20.4	11.8	10.0	10.5	14.2	17.0	
160	750	27.9	24.4	18.2	13.7	9.9	12.8	15.7	17.0	
203	750	32.7	25.1	19.1	11.3	12.1	14.1	16.4	18.1	
254	750	22.8	20.7	16.7	11.6	12.1	13.5	16.3	15.3	
315	750	30.9	21.1	13.6	9.0	10.3	14.0	17.3	8.9	
82	1000	29.9	20.6	11.5	10.0	11.4	13.7	18.1	12.4	
102	1000	28.0	18.5	12.4	11.0	10.9	12.4	16.5	17.2	
127	1000	23.0	22.2	17.6	11.3	11.9	12.8	15.1	15.4	
160	1000	27.1	22.4	13.3	8.3	10.0	13.4	16.6	8.6	
203	1000	29.5	21.0	13.0	11.9	12.6	14.2	17.8	12.3	
254	1000	29.0	19.8	14.0	12.2	11.8	12.3	16.9	17.8	
315	1000	22.8	23.0	18.2	12.7	13.1	13.9	15.8	15.8	
82	1500	29.8	22.5	14.1	8.9	10.3	14.1	16.5	9.3	
102	1500	29.4	23.1	14.3	14.1	14.2	15.1	17.3	13.1	
127	1500	25.3	19.9	13.0	11.0	11.0	11.8	15.7	17.6	
160	1500	24.4	21.2	16.9	10.8	11.8	13.2	15.7	16.1	
203	1500	27.1	22.2	13.5	8.7	9.9	13.6	16.1	9.2	
254	1500	29.4	23.4	16.3	15.8	15.4	16.3	18.8	14.9	
315	1500	24.6	21.1	14.6	13.1	13.0	13.1	16.6	18.4	

Properties insulation







Reach/RoHs Compliant





The information contained in this brochure was current on the The information contained in this brochure was current on the publication date. DEC INTERNATIONAL reserves the right to make changes in detail at any time without prior notice. In order to avoid misunderstandings, any interested party is advised to contact DEC INTERNATIONAL checking for any changes in materials and/or information after this brochure was published.

PLEASE NOTICE:

The consultant is responsible for the actual installation and Ine consultant is responsible for the actual installation and mounting of the product. The mentioned values with respect to temperatures are not appropriate to be used to determine the physical properties. These properties are also dependent on humidity and the temperature of the air inside and outside of the H.V.A.C. system.

TRADEMARKS:

The DEC logo and DEC International are trademarks, or registered trademarks of Dutch Environment Corporation BV in the Netherlands and/or other countries

RESTRICTIONS: